Medium of Instruction for Secondary Schools Sharing Session on Teaching Technology Education, Arts Education and Physical Education in English

12 January 2013
The Hong Kong Polytechnic University

Janet Lau
Po Leung Kuk Ngan Po Ling College



## Teaching African drum in English

#### LANGUAGE

When teaching in English, I try to:

- use simple words that students can understand
- be as concise and as precise as possible
- use the active voice because a lot of the knowledge is about actions stay in the present tense if it is possible
- speak clearly and at a slightly slower pace.

#### NON-LANGUAGE RESOURCES

- Visuals (drawings, pictures and objects)
  Animated visuals (body language and modelling of playing an instrument)
  Sounds (music and sound effects)

#### OTHER ASPECTS OF TEACHING

- Combine both language and non-language resources
- Repeat
- Check
- **Assess**



#### African drum

#### Djembe



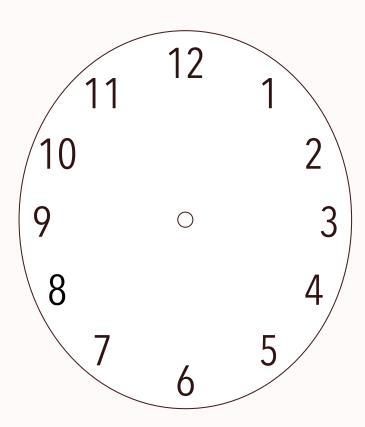
Image accessed 23 Dec 2012 from http://www.balifurnish.com/djembedrum2.html

#### Sound

- Bass
- Open
- Slap



# Clock



#### Hand positions for the sounds

Bass

Palm

Open

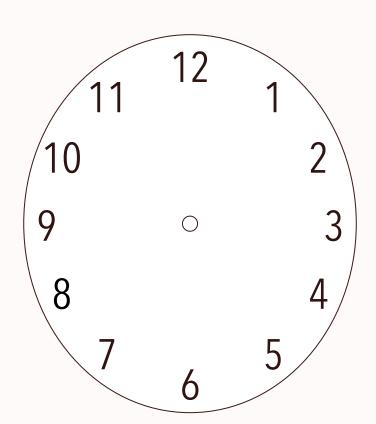
Fingers

Slap

Finger tips Heel of the palm

### Touching points on the drum

- Bass
- Open
- Slap



# "Djole"

"Djole" is a well known rhythm and is played all over West Africa.

#### The rhythm used in the song:

- Bass Open Open
- Bass Slap Slap

## Mamady Keïta—African master

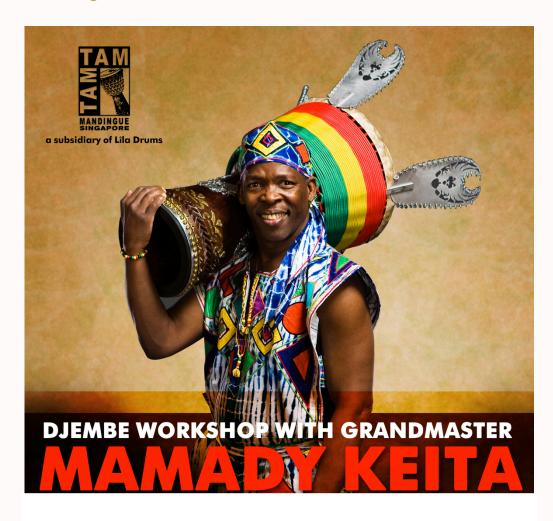


Image accessed 23 Dec 2012 from http://mamady2012.ttmsingapore.com



## Mamady Keïta playing

Let's watch the video of Mamady Keïta playing "Djole" with the rhythm:

- Bass Open Open
- Bass Slap Slap



### "Djole"

#### Part A

Laila i ko korobé, korobé, korobé, mami wa to né

sico lele leko

sico la i ko, sico la i ko, wa wango sico la i ko, wa wango sico la i ko

#### Part B

Aya

Aya

